SmsParser help

Copyright © 2018 by SmsParser. All Rights Reserved.

Table of contents

Contents	. 4
About	. 4
Get started	. 5
How it works	. 6
USSD	. 7
Main screen	. 7
Parsers	. 8
Tasks	. 8
Profiles	. 8
Statistics	. 9
Widgets	. 9
Parser	. 9
New parser	
Groups	
New group	
Variables	
New variable	
Rows	
New row	
Finish	
Task	-
	14
Send SMS with parameters	
Send USSD	
	16
,	16
	16
Reset variable	17
Copy value	
Process recent SMS	
Run app	
Profile	
Profile	
Tasks	
Statistics	
Daily statistics	
Weekly statistics	
Monthly statistics	
Yearly statistics	
Last x days	
Statictics calculating	
Bar chart	22

Widgets	22
Date/time format	24
Expression panel	24
Create a formula	24
Create conditions	25
Parser history	25
Settings	26
Data management	
Backup data	27
Backup parser	27
Restore	27

Contents

- <u>About</u>
- Get started
- How it works
- <u>USSD</u>
- <u>Main screen</u>
 - o Parsers
 - o <u>Tasks</u>
 - o Profiles
 - o Widgets
- <u>Parser</u>
 - o <u>New parser</u>
 - o <u>Groups</u>
 - o New group
 - o <u>New template</u>
 - o <u>Variables</u>
 - o <u>New variable</u>
 - o Rows
 - o <u>New row</u>
 - o **Finish**
- <u>Task</u>
 - o <u>Send SMS</u>
 - O Sens SMS with parameters
 - o <u>Send USSD</u>
 - o Play tone
 - o <u>Vibrate</u>
 - O Show notification
 - O Reset variable
 - o Copy value
 - O Process recent SMS
- Profile
 - o <u>Profile</u>
 - o <u>Tasks</u>
- <u>Widgets</u>
- Date/time formats
- Expression panel
- Create a formula
- <u>Create conditions</u>
- Parser history
- <u>Settings</u>
- Data management
 - O Backup data
 - o Backup parser
 - o <u>Recovery</u>

About

SMS Parser is a program used to process USSD inquiries and SMS messages from banks, mobile

operators, etc. This program allows you to be always aware of your card balance, debt, quantity of minutes and whatever you want.

Program Characteristics

- Works with any SMS messages intercept and process any messages from banks, mobile operators, car alarm systems, etc.
- Sends and picks up any USSD inquiries
- Process SMS messages up to your wishes: you may search the required text or number in SMS message. Display this text on the widget, devise a formula for your debt calculation, sum up your expenses for a certain period of time.
- Schedule your phone top up each month, control your expenses sending USSD inquiries each few hours.
- Listen cheerful tone when your salary is credited and sad one when money is withdrawn.
- Work out your own pattern of vibration for various events.
- Create a unique widget: add any text or image to widget, colour it with all rainbow dies.
- Do you use Zooper? Display any text from program on Zooper.
- Do you like automation? Try Taskerplugin.
- DualSIM support (for MediaTek-based devices)
- No ads, no subscriptions, no hidden fees.
- Do not worry about your data the program does not have access to the Internet and does not collect any statistics.
- Create your own statistics, export and analyze

Developer: Oleksii Ponomarov www: <u>sms-parser.com.ua</u> email: <u>support@sms-parser.com.ua</u>

Contents

Get started

Conventions

- * more detailed description of the field is given below.
- (*) fields are mandatory and must be filled.
- (e) regular expressions may be used for this field.
- (\$) only for paid version of program

Terms

- <u>Template</u> is a regular expression for searching one value in SMS messages, i.e. payment amount, account balance. Template may be either created by means of program or entered manually.
- Group is a combination of templates for searching one value.
- <u>Variable</u> is a value calculated according to the specified condition when processing SMS message. Value of variables is preserved during SMS messages processing and may be used for income and expenses statistics.
- Row is a template to display SMS processing results.
- **Operation** is such a row where all data is taken from one SMS message.

- <u>Parser</u> is SMS processor that search values in SMS according to specified templates and displays the result in user-defined format.
- Task is an action of any type. For example, task for SMS message sending, for tone playing, etc.
- **Profile** is a condition that is used to execute a task. For example, to play tone when SMS message is received, send SMS message to top up an account each month, etc.
- <u>Statistics (\$)</u> statistics for groups and variables, for some periods of time. For example, statistics for month, or the last 10 days.

lcons

- icon to open bottom menu, if the current screen contains one.
- ard menu button, for parser, task. etc.
- and switch between steps.
- - "Done" button.
- keeping this icon pressed allows to drag and drop elements in lists, change the order of

displaying or processing.

- _____ "New" button for adding new parser, task. etc.
- • View" button for viewing results before saving them.
- •
- "Export" button for export data

Contents

How it works

SMS Message

- SMS message is received.
- Parsers are searched by the number, from which this message is sent. If there are few parsers, they are processed one by one.
- SMS message is checked to match the identifier, if the parser includes one.
- If it matches, templates are checked one by one in each group. As soon as template finds the value, template processing in this group terminates.
- Variables are calculated in the order they are displayed on the screen.
- In case one template in parser finds a value, SMS message is considered to be processed, and is saved in history.
- Profiles are checked; tasks are launched.
- Widgets are updated.
- When launching program interface, parser list is updated using recent data from the history, and

generating rows.

USSD

- USSD inquiry is sent from tasks or by profile.
- Parsers are searched for by USSD inquiry.
- Response is processed in the same way as when SMS message is received.

Contents

USSD

Use USSD:

- For Android 8+ it just works.
- Up to Android 8 program service is ON in Accessibility.

How USSD works (up to Android 8)

- AccessibilityService (the service in Accessibility) is used to intercept a response.
- Service is waiting for a pop-up with response, reads the response and closes pop-up.
- Whereas a response from pop-up is read not immediately, pop-up is still seen for a split second.
- If a phone screen is off, it will be turned on when sending an inquiry.
- With the screen off, inquiry will be sent, and pop-up with response is displayed. But this pop-up will be processed only after the phone is unlocked (unfortunately, this is how AccessibilityService works).

Contents

Main screen

Left menu

- Parsers list of parsers.
- <u>Tasks</u> list of tasks.
- Profiles list of profiles.
- Statistics list os statistics.
- Widgets list of widgets.
- Settings program settings.
- Data management data backup and restore.
- Help user manual.
- About about program.
- Exit close program.

Contents

Parsers

Parser menu

- History history of all recognized SMS messages, and variables history.
- Edit open parser for editing.
- Copy make a complete copy (without history) of selected parser.
- **Delete** delete parser and all its history.

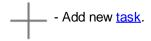
_____ - Add new parser.

Main screen - Contents

Tasks

Task menu

- Edit open task for editing.
- Delete delete task.
- Start execute task.



Main screen - Contents

Profiles

Profile menu

- Edit open profile for editing.
- Delete delete profile.
- **On/Off** turn profile on or off.

- Add new profile.

Main screen - Contents

Statistics

Statistisc menu

- Bar chart open bar chart.
- Edit open profile for editing.
- **Delete** delete profile.

- Add new statistics.

Main screen - Contents

Widgets

List of available widgets. Click to open widget for editing.

Main screen - Contents

Parser

Parser is created by means of step-by-step installer. Parser is saved automatically when going to the next step.

Left menu items available for all steps

- Start go to the first step.
- **Groups** go to group list.
- Variables go to variable list.
- Rows go to row list.
- Finish go to the last step.
- Save and close close the installer and save all changes made within the current step.
- Close without saving close the installer without saving changes made in the current step.

Contents

New parser

Fields

- Name (*) parser name.
- Identifier is required, if you have several cards from one bank. Program logic is the following: one card (account) is one parser. For two or more cards, identifier is text from SMS message, by which you may

understand for what card SMS message is. For example, this may be complete or partial card number. Be careful! When searching identifier the letter case does matter.

- Regular expression (e) * determines the identifier search method.
- List of phones and USSD commands.

* How identifier is processed

- Unchecked full match with identifier is searched in SMS message text
- Checked search for a match by regular expression.

Buttons

- Add
 - From SMS select phone from income SMS messages phone numbers.
 - O From calls select phone from income calls log.
 - O From contacts select phone from contact list.
 - O Enter phone enter phone number.
 - Enter USSD enter USSD inquiry number.

Phone menu

- Edit edit phone or USSD inquiry.
 - Regular expression (e) available for phone number only. When selected, phone number is checked for a regular expression. For example, 123.* for all numbers that starts with 123
 - **Delete** delete phone or USSD inquiry.

Parser - Contents

Groups

Group menu

- Edit open group for editing.
- **Copy** create complete copy of selected group.
- **Delete** delete group.

Parser - Contents

New group

Group Tab

Group is a combination of templates for searching one value.

Fields

- Name (*) group name.
- Default value if value for a group is not found in SMS message, default value will be used, in case

this field is filled.

- **Type** type of a group, text, number or date/time.
- **Date/time format** the field is mandatory when selecting Date/Time type. To enter <u>date/time format</u> to display date/time in SMS message.
- Expressions panel with templates.

Buttons

• Add - add new template for this group.

Replace Tab

Replace allows you to find and replace anything in the text, found by template. Replaces are done one by one for the text found.

Buttons

• Add - add new replace expression.

Parser - Contents

New template

Template is regular expression for searching one value in SMS messages, i.e. payment amount, account balance. Template may be either created by means of program or entered manually.

Fields

- SMS text or USSD when selecting SMS message, its text is copies into this field, in case of USSD inquiry the result of such inquiry is copied. Numbers and date/time are automatically highlighted; when highlighted text is pressed, template is created automatically. You may highlight the text manually and then press "Create template" button in bottom menu.
- Result the search result in SMS/USSD text by the template. It is automatically recalculated in case the template is changed.
- Template regular expression for searching a value, i.e. template.

Buttons

- Select SMS select incoming SMS messages, for phone numbers specified in advance.
- Execute USSD execute USSD inquiry, and insert the result into SMS or USSD text field.
- Create template create template for manually highlighted text.

Parser - Contents

Variables

Variable menu

- Edit open variable for editing.
- **Copy** create complete copy of selected variable.
- Reset set the variable value to default.
- **Delete** delete variable.

Parser - Contents

New variable

Variable is a value calculated according to the specified condition when processing SMS message. Value of variables is preserved during SMS messages processing and may be used for income and expenses statistics.

Fields

- Name (*) variable name.
- **Cumulative variable** if checked, variable value will be summed automatically.
- Default value (*) if value for variable is not found in SMS message, default value will be used.
- Type type of a group, text, number or date/time.
- **Date/time format** the field is mandatory when selecting Date/Time type. To enter <u>date/time format</u> to display date/time in SMS message.
- Expression panel with expression for variable calculation.

Bottom menu

- **Group** add one or more groups. Groups of any type may be added; in the process of calculation the group value may be converted to a number. Should conversion fail, group value is considered to be equal to 0.
- Variable add one or more variables. Converted to a number similar to groups.
- Group date/time date and time when group was parsed.
- Condition add <u>conditions</u>.
- Date/Time
 - O Date diff date diff in years, months, weeks, days, hours, minutes, seconds.
 - O Date add add year, month, week, day, hour, minute, second to date.
 - O Number from date get year, month, week, day, hour, minute, second from date.
- Other
 - Formula add formula.
 - o Text add text.

Parser - Contents

Rows

Row menu

- Edit open row for editing.
- Copy create complete copy of selected row.

• Delete - delete row.

Parser - Contents

New row

Row is a template to display SMS processing results.

Fields

- Name (*) row name.
- **Operation** is such a row where all data is taken from one SMS message.
- **Depth** conditions for SMS message selection. If equals to 0, last SMS message having all values, required for this row, will be selected. If 1 second to last SMS message, etc.
- Expression panel with expression for variable calculation.

Bottom menu

- **Group** add one or more groups. Groups of any type may be added; in the process of calculation the group value may be converted to a number. Should conversion fail, group value is considered to be equal to 0.
- Variable add one or more variables. Converted to a number similar to groups.
- Statistics add statistics sum.
- Group date/time date and time when group was parsed.
- Condition add <u>conditions</u>.
- Date/Time
 - O Date diff date diff in years, months, weeks, days, hours, minutes, seconds.
 - O Date add add year, month, week, day, hour, minute, second to date.
 - O Number from date get year, month, week, day, hour, minute, second from date.
- Other
 - O New line line break.
 - Formula add formula.
 - **Text** add text.

Element menu

- Formula and number
 - O **Number format** display format and number of fraction digits.
- Date/Time
 - O Date and time format

Parser - Contents

Finish

Before parsing

- Delete all history delete all parser history.
- Delete history by parse period delete history for current month, or week, or by period, etc.

• Do not delete history - do not delete any history.

Process SMS by period

- All SMS process all SMS messages by specified phone numbers.
- For the current month process all SMS messages for the current month, starting from the 1st day till current date.
- For the current week process all SMS messages for the current week, starting from Monday.
- Last SMS process last SMS message by date.
- **By period** process SMS by date period.

During SMS messages processing all previous SMS history is deleted.

Parser - Contents

Task

Task is an action of any type. For example, task for SMS message sending, for tone playing, etc.

_____ - Add new task.

Types of tasks

- Send SMS send SMS message to specified number.
- Send SMS with parameters send SMS message to specified number with parameters indicated.
- <u>Send USSD</u> send USSD inquiry.
- <u>Play tone</u> play selected tone.
- <u>Vibrate</u> vibrate by specified template.
- <u>Show notification</u> show notification in the curtain.
- Reset variable set default value to selected variables.
- <u>Copy value</u> copy value to clipboard.
- Process recent SMS process specified number of recent SMS.

Contents

Send SMS

Fields

- Name (*) task name.
- Phone (*) phone number SMS message will be sent to.
- **Spacing between elements** whether space is required between elements during SMS text expression calculation.
- Expression panel with expression for SMS text calculation.

Bottom menu

- Select phone
 - O From SMS select phone from income SMS messages phone numbers.
 - From calls select phone from income calls log.
 - From contacts select phone from contact list.
- Text add text.
- Group add one or more groups.
- Variable add one or more variables.

• view SMS text.

Task - Contents

Send SMS with parameters

Fields

- Name (*) task name.
- Phone (*) phone number SMS message will be sent to.
- **Spacing between elements** whether space is required between elements during SMS text expression calculation.
- Expression panel with expression for SMS text calculation.

Bottom menu

- Select phone
 - O From SMS select phone from income SMS messages phone numbers.
 - O From calls select phone from income calls log.
 - O From contacts select phone from contact list.
- Text add text.
- **Parameter** when starting the task the parameter value should be entered.
- Group add one or more groups.
- Variable add one or more variables.

• view SMS text.

Task - Contents

Send USSD

Fields

• Name (*) - task name.

• USSD - USSD inquiry.

Task - Contents

Play tone

Fields

- Name (*) task name.
- List of tones. •

Task - Contents

Vibrate

Fields

- Name (*) task name.
- Expression panel with expression for vibration. •

Bottom menu

- Vibration vibration for 500 milliseconds.
- Pause pause for 500 milliseconds.

• vibration check.

Task - Contents

Show notification

Fields

- Name (*) task name. •
- Notification heading (*) notification heading. ٠

Bottom menu

- Text add text. •
- Group add one or more groups.
- Variable add one or more variables.



• view notification text.

Task - Contents

Reset variable

Fields

- Name (*) task name.
- List of variables.

Task - Contents

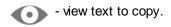
Copy value

Fields

- Name (*) task name.
- Expression panel with expression for text calculation.

Bottom menu

- Text add text.
- **Group** add one or more groups.
- Variable add one or more variables.



Task - Contents

Process recent SMS

Fields

- Name (*) task name.
- Number of SMS (*) number of recent SMS messages to be processed.
- List of parsers, for which SMS messages should be processed.

Before parsing

- Delete all history delete all parser history.
- Delete history by parse period delete history for current month, or week, or by period, etc.
- Do not delete history do not delete any history.

Task - Contents

Run app

Fields

- Name (*) task name.
- List of apps.

Task - Contents

Profile

Profile is a condition that is used to execute a task. For example, to play tone when SMS message is received, send SMS message to top up an account each month, etc.

Tabs

- **<u>Profile</u>** conditions for profile launching, by schedule or event.
- Tasks conditions for task launching.

Contents

Profile

Fields

- Name (*) profile name.
- **Expression panel** with expression for profile launching conditions calculation.

Bottom menu

- Schedule*
 - O Once launch the task once, in specified date and time.
 - O Daily launch the task every day in specified time.
 - O Weekly launch the task every week in specified time.
 - O Monthly launch the task every month in specified time.
 - Annually launch the task every year in specified time.
 - O **Repeated** repeat the task after specified number of minutes.
- Event
 - Parser recognized launch the task, if any values have been recognized in at least one of specified parsers, after SMS message is received.
 - Group recognized launch the task, if at least one of the specified groups has been recognized after SMS message is received.
 - **Group changed** launch the task, if at least one of the specified groups has been recognized after SMS message is received, and group value has changed.
 - Variable changed launch the task, if at least one of the specified variables has been calculated after SMS message is received, and variable value has changed.

* If the current month has fewer days than specified in the schedule, task will be executed on the last day of the month.

Profile - Contents

Tasks

Bottom menu

- Condition add <u>conditions</u>.
- Task add one or more tasks.

Profile - Contents

Statistics

Statistics - statistics for groups and variables, for some periods of time. For example, statistics for month, or the last 10 days. Statistics can be viewed as a bar chart, and export to file. **Only numeric** groups and variables can be used in statistics.

_____ - Add new statistics.

- Daily daily statustics.
- Weekly weekly statistics.
- <u>Monthly</u> monthly statistics.
- <u>Yearly</u> yearly statistics.
- Last x days statistics for last x days.

Contents

Daily statistics

Fields

- Fields (*) statistics name.
- Calculating type.
- **Expression panel** with groups and variables.

Bottom menu

- Group add one or more numeric groups.
- Variable add one or more numeric variables.



Statistics - Contents

Weekly statistics

Fields

- Fields (*) statistics name.
- <u>Calculating type.</u>
- Expression panel with groups and variables.

Bottom menu

- **Group** add one or more numeric groups.
- Variable add one or more numeric variables.



Statistics - Contents

Monthly statistics

Fields

- Fields (*) statistics name.
- Calculating type.
- Expression panel with groups and variables.

Bottom menu

- **Group** add one or more numeric groups.
- Variable add one or more numeric variables.



Statistics - Contents

Yearly statistics

Fields

- Fields (*) statistics name.
- Calculating type.
- Expression panel with groups and variables.

Bottom menu

- **Group** add one or more numeric groups.
- Variable add one or more numeric variables.



Statistics - Contents

Last x days

Fields

- Fields (*) statistics name.
- Days count days count.
- Calculating type.
- Expression panel with groups and variables.

Bottom menu

- Group add one or more numeric groups.
- Variable add one or more numeric variables.



Statistics - Contents

Statictics calculating

Statistics calculates per day, then summed.

For example, the statistics for the week:

- Monday payment of 100 \$
- Wednesday payment of 200 \$

So, the statistics for the week - 300 \$.

Calculation of the day:

- **Sum** the sum of all costs per day.
- Last value the last day value.
- Min. maximum day value.
- Max. minimum day value.

For example, the statistics for the week:

- Monday payment of 100 \$
- Wednesday payment of 200 \$, and another payment of 300 \$

So, the statistics for the week:

- Sum 600 \$
 - O Monday 100 \$
 - Wednesday 500 \$
- Last value 400 \$
 - O Monday \$ 100
 - o Wednesday 300 \$
- Min. 300 \$
 - O Monday \$ 100
 - o Wednesday 200 \$
- Max. 400 \$
 - O Monday \$ 100
 - Wednesday 300 \$

Statistics - Contents

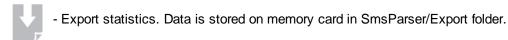
Bar chart

Fields

- Statistics period.
- <u>Statistisc</u> sum.

Tabs

- **Bar chart** bar chart for selected period.
- SMS/USSD sms and USSD history for selected period.



Statistics - Contents

Widgets

Widget is a table, where a number of columns may be specified. Number of rows is calculated automatically. For each widget element, a column, where it should be located, and number of columns, taken by this element, may be specified.

Fields

- Widget **preview**.
- Expression panel with expression for widget.

Buttons

- Widget settings
 - Columns number of columns in widget.
 - $_{\rm O}$ On click
 - No action no action should be taken when widget is pressed.
 - Open program open program when widget is pressed.
 - Launch task launch the selected task when widget is pressed.
 - Background
 - **Colour** choose colour for widget background.
 - Image choose image for widget background.
 - No background no background.

Bottom menu

- Line
 - O Horizontal horizontal line
 - O Vertical vertical line
- Row selection of one or more rows.
- Other
 - O Text add text.
 - O Image select and cut image.

Menu of the row/text element

- **Colour** select text colour.
- Size select text size, 0 to 100.
- **Position** select position in the table cell.
- Columns number of columns taken by the element. May not exceed the number of widget columns.
- First column select column where element should be located. 0 no column indicated.
- On click
 - No action no action should be taken when element is pressed.
 - O Open program open program when element is pressed.
 - O Launch task launch the selected task when element is pressed.

Image element menu

- **Position** select position in the table cell.
- Columns number of columns taken by the element. May not exceed the number of widget columns.
- First column select column where element should be located. 0 no column indicated.
- On click
 - O No action no action should be taken when element is pressed.
 - O Open program open program when element is pressed.

O Launch task - launch the selected task when element is pressed.

Contents

Date/time format

Date and time format

- **Date/time format -** date and time, e.g. dd.MM.yyyyHH:mm:ss, where:
 - o dd day of a month, date
 - O MM month, number
 - O MMMM month, text
 - o yyyy or yy year, 4 or 2 digits
 - HH hours in 24-hour format
 - o hh hours in 12-hour format
 - o mm minutes
 - o ss seconds

Contents

Expression panel

Expression panel. What is an expression? This is something composed of different **elements**. Foe example, a row is an expression, whereas it is composed of pieces of the text and those values, found in SMS messages. Formula is also an expression, as well as condition and variable. Elements on this expression panel may be displayed either in one column or in several columns.

How to use the expression panel

- Menu button the element may have a menu button for additional actions related to this element.
- Short pressing edit the element.
- Long pressing drag and drop the element, to change position or delete. If there is an icon

for

an element, drag and drop is performed with long pressing on this icon. For the expression panel with several columns, there may be no such icon; then long pressing and drag and drop function works in any place of the element.

Contents

Create a formula

Formula is an expression resulting in a number. Formulas are specified on <u>expression panel</u>. Formula may include groups, variables, numbers and arithmetic operators. Priorities of operators and brackets are taken into account for formula calculation.

Bottom menu

- **Group** add one or more groups. Groups of any type may be added; in the process of calculation the group value may be converted to a number. Should conversion fail, group value is considered to be equal to 0.
- Variable add one or more variables. Converted to a number similar to groups.
- Number add number.
- Arithmetic add arithmetic operators.

Contents

Create conditions

Condition is an expression resulting in either Yes or No. Conditions are specified on <u>expression panel</u>. Condition may include groups, variables, numbers, text, and arithmetic operators and comparison operators. Comparison of values depends on operators; when using arithmetic operators, values are represented as numbers, and comparison operators presume values comparison as text.

Working with Conditions

- Each element If must end with one End If
- If element may include several elements Else If and only one Else.

Bottom menu

- **AND** OR operator, for example a > b OR a > c.
- **OR -** AND operator, for example a > b AND a > c.
- **Group** add one or more groups. Groups of any type may be added; in the process of calculation the group value may be converted to a number. Should conversion fail, group value is considered to be equal to 0.
- Variable add one or more variables. Converted to a number similar to groups.
- Number add number.
- Text text.
- Arithmetic add arithmetic operators.
- Comparison operators for numbers comparison.
- Conformance operators for text comparison.

Contents

Parser history

Tabs

- SMS/USSD history of all recognized SMS messages and USSD inquiries.
- Variables history of variables.

Variable menu

• **Reset** - reset the variable to default value.

- Export history. Data is stored on memory card in SmsParser/Export folder.

Contents

Settings

- **Change permits*** change permits of the application.
- Interface
 - O **Do not show values -** do not show current values of parsers, groups, variables, and rows. This improves interface performance.
 - O Language interface language selection.
- History
 - O Number of records number of records in parser history. Default value is 1000.
- SMS Message**
 - O Outgoing SMS save or do not save SMS message in "outgoing", when inquiry is sent.
 - Notifications do not show notifications on new incoming SMS messages in SMS Client and other applications.

This may not operate if other applications working with SMS messages (SMS Clients, Block list, etc.) are installed.

 Incoming SMS - the item is active if notifications are not shown. This determines, whether save or not the incoming SMS message in "incoming".

*for Android 6 and higher. **unavailable for Android 4.4 KitKat and higher.

Contents

Data management

Data management - data backup and restore. Data is stored on memory card in SmsParser/Backup folder.

Tabs

- <u>Backup data</u> save parsers, history, tasks and profiles, widgets.
- **<u>Backup parser</u>** save parser with its history.
- **<u>Restore</u>** data restore.

Contents

Backup data

Fields

- Name (*) backup name.
- Parsers check to save all parsers.
- History check to save history for all parsers.
- Tasks and profiles check to save all tasks and profiles.
- Widgets check to save widgets.

Data management - Contents

Backup parser

Fields

- List of parsers.
- Name (*) backup name.
- **History** check to save history for selected parser.

Data management - Contents

Restore

Fields

• List of all saves.

Data storage menu

- Parsers recover all parsers.
- History recover history for all parsers.
- Tasks and profiles recover all tasks and profiles.
- Widgets recover all widgets.
- Process all SMS process SMS messages for parsers being recovered.

Parser storage menu

- History recover history for this parser.
- Process all SMS process SMS messages for this parser.

If no data is available for storage (parsers, history, etc.), checkmarks for selection will be inactive.

Data management - Contents

SmsParser help